



With six unique cubicle solutions, this robust commercial bath offering provides a wide variety of solutions for designers to specify and customize. While CARVART's cubicles come in a range of materials that provide endless color and design options; hygiene, function and quality remain equally important in the commercial bath market. CARVART's glassBOX (T and F types) and chplBOX are products that come in several standard heights and focus on component flexibility and low maintenance. glassENCLOSE and chplENCLOSE focus on the same qualities but come in an completely flush and clean aesthetic. All the products are manufactured to withstand harsh environments and are designed in a way that makes them fundamentally low maintenance and easy to clean.

The systems are all detailed in a way that maximizes privacy and considers inherent function equal priorities to design and aesthetics. Configurations and layouts enable a large degree of customization while still focusing on repetitive, optimized manufacturing processes that bring cost down. The systems are designed with installation in mind. Connections and mounting details are made to accommodate field conditions and maintain a large degree of flexibility and tolerance.

COMMERCIAL BATH > CUBICLES > glassENCLOSE

CARVART.COM

### **Specifications**

### CUBICLES > glassENCLOSE (GENC-F)

The glassENCLOSE's completely flush design can be at full height or kept short of the ceiling. Door hardware is fully concealed and installed in the thickness of the material, while dividers are back-fastened to maintain a continuous sightline. Supporting legs conveniently accommodate two different heights to meet ADA requirements. Additionally, the top fascia that conceals the stabilizing profile has the option of a LED indicator light showing occupancy. The glassENCLOSE balances a minimal, easy-to-install design with superior engineering to accommodate large tolerances.

### VALUE-ADDED BENEFITS

- Non-porous materials maintain hygienic environments
- Easy to install with a range of top track mounting options
- Wide range of height, accessory and configuration options
- · Minimal look with concealed hardware
- · System durability and long-term Integrity
- Turnkey project services
- Integrated privacy
- ADA-compliant and accessibility-sensitive products

#### **APPLICATIONS**

Commercial shower enclosures and bathrooms in airports, offices, entertainment venues, sports clubs/facilities, gyms/spas, administrative buildings, hospitality.

### CONFIGURATIONS

Repetitive typical cubicles, corner conditions, ambulatory cubicles, stand-alone solutions, privacy screens.

### **FUNCTION**

Self-closing/hydraulic doors, in-swing and outswing doors, static privacy screens and pilasters.

### **GLASS TYPES**

Tempered laminated.

GLASS FINISHES - Refer to Finish Chart

### **SURFACES**

Smooth glass Etched glass.

### **GLASS THICKNESS -**

Refer to local code and structural requirements
Accommodates 9/16" Nominal.

### HARDWARE DIMENSIONS

Rear pivot profile: 1-7/8" (W) x2-7/16" (D) Stabilizing profile: 2-3/16" (D) x 2-5/8" (H) Typical leg: 3" clearance (floor to bottom of panel). ADA-Compliant Leg: 9" clearance (floor to bottom of panel).

**Standard Pull:** 2-3/8" (W) x 5-7/8" (H) **ADA Pull:** 2-3/8" (W) x 9-1/16" (H)

### HARDWARE MATERIALS/FINISHES — Refer to Finish Chart

Satin Anodized Aluminum, Titanium, Brilliant, Black Anodized Aluminum, custom powder coating available for upcharge and upon request.

#### WIDTHS - MAXIMUM RANGE (inches):

Fixed Glass Panels/Dividers: Maximum 64-7/8" Doors: Maximum 42"

Max. Overall Lengths (total cubicles): Unlimited.

**HEIGHTS — STANDARD OPTIONS** (inches): System Height: 120"

### **MOUNTING FASTENERS**

Final anchoring means and methods are clientdirected or based on installers intent. Mounting fasteners and anchors to be supplied by others.

CARVART advisory available.

### WEIGHT & STRUCTURAL LOADS —

### Consult local engineer for structural codes and requirements

Cubicle system is floor mounted; weight per linear foot available upon request and on a per project basis.

Linear per foot weights based on final glass type. Privacy screen weight is dependent on final glass type and wall mounting is per installer direction. Refer to CARVART for technical consultation.

### ADD-ON DESIGN OPTIONS -

Per specification and upcharges apply

LED occupancy indicator.

Standard pull, minimal pull, ADA pull. Additional coat hooks.

Privacy screen configurations.

Two Leg Height: 3" (standard) and 9" Latch plate.

#### CUSTOMIZATION

Repetitive custom dimensions per run, glass finishes, three standard heights, layouts, divider depth, pivot location on doors, accessory coordination, ADA stall layouts, pilasters

#### INSTALLATION

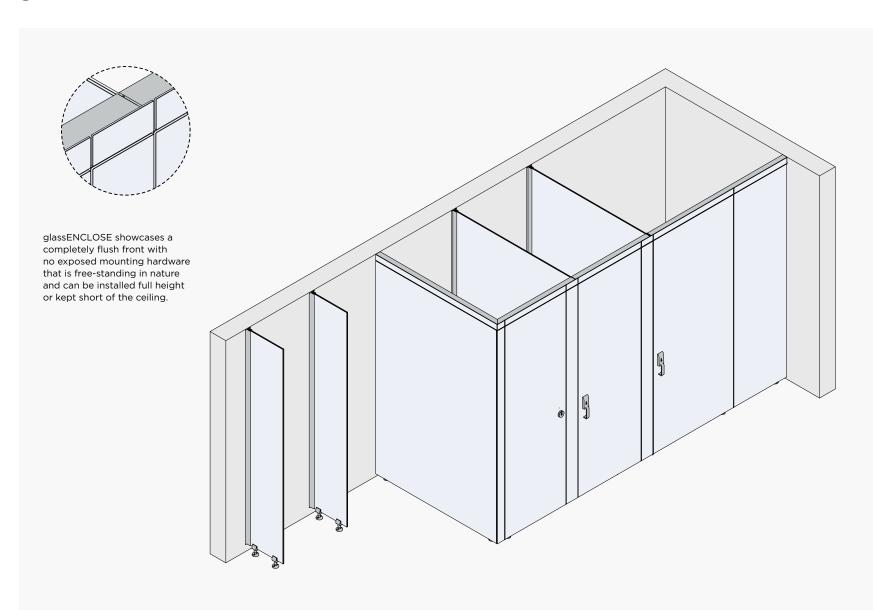
Glass panels come cut to size based on field dimensions and shop drawings. Client-supplied anchors and fasteners. Requires trained and competent glazing or carpenter industry professionals. Installation instructions, assistance and training available at time of order.

### HARDWARE WARRANTY -

5-year limited warranty.

For more info, contact CARVART Sales Advisory Team at quotes@carvart.com or call us at 212 675 0030.

## glassENCLOSE

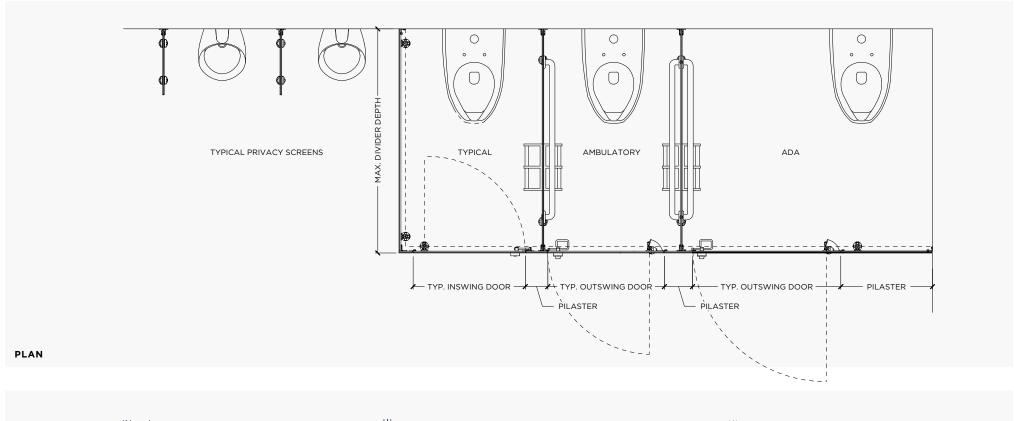


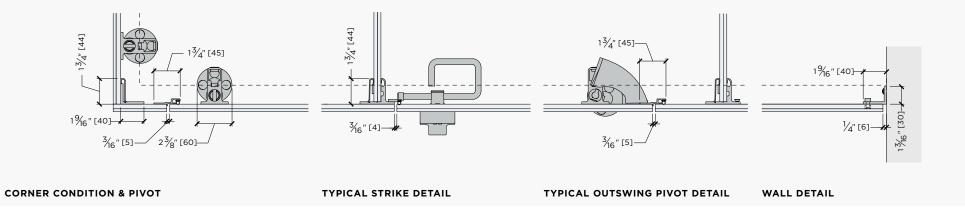
2018 © CARVART

CONFIGURATION

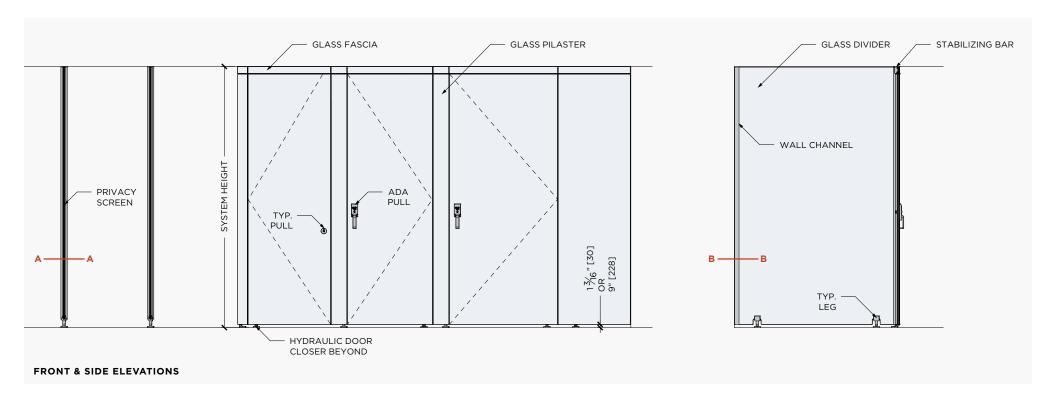
### CARVART.COM

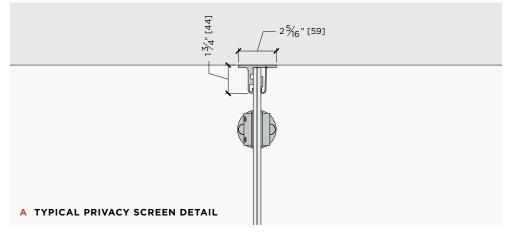
## glassENCLOSE

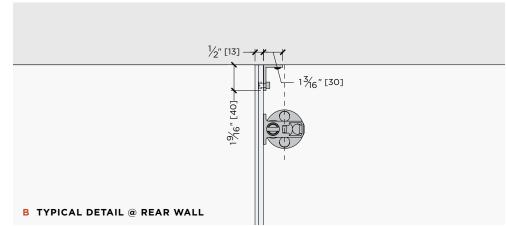




## glassENCLOSE



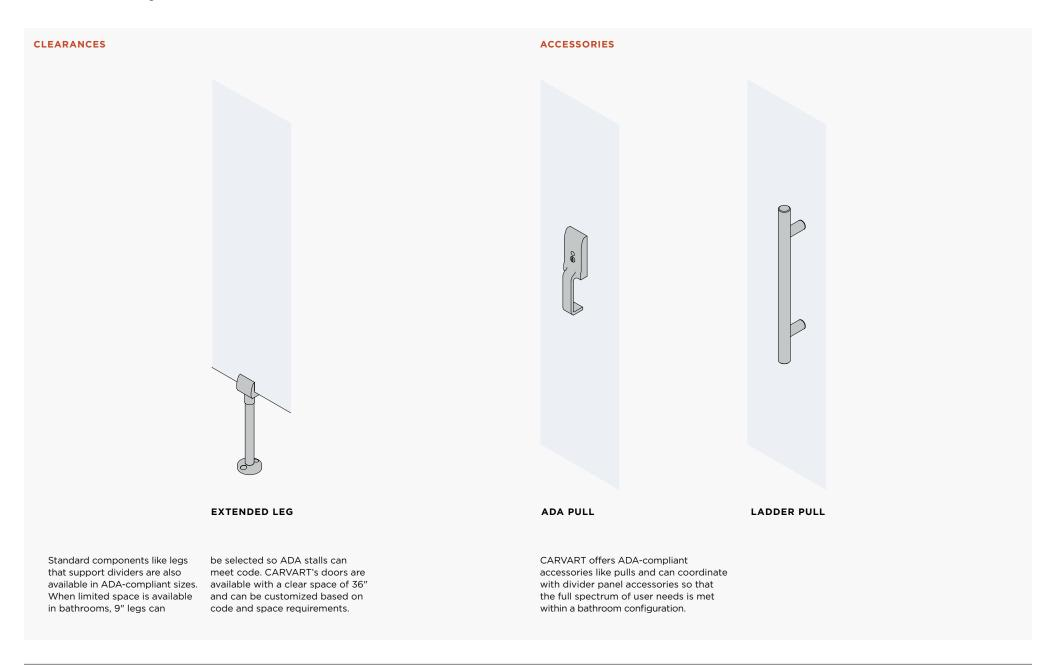




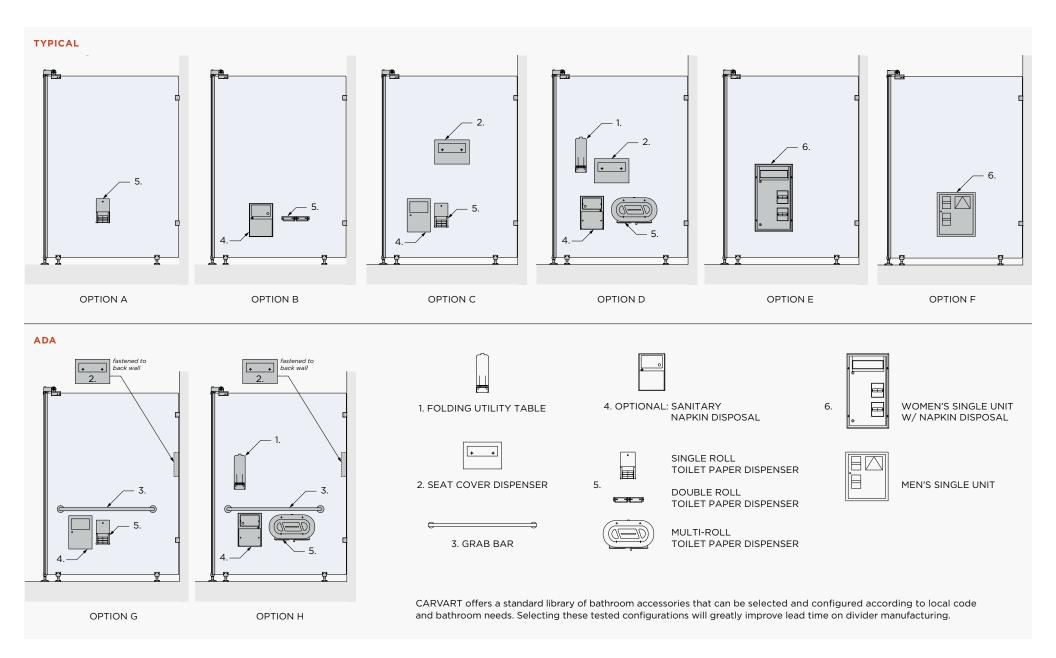
COMMERCIAL BATH > CUBICLES > glassENCLOSE

CARVART.COM

## **Accessibility and user needs**



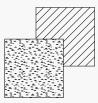
## **Standard divider layouts: Accessories**



## **Hygiene and Maintenance**







### **DESIGN**

All of CARVART's cubicle products are designed in a way the limits dirt and grime collection. Flat and flush surfaces ensure this is possible and allow for easy cleaning.

### **DURABILITY**


CARVART products are assembled and designed in a way that ensures the quality and integrity of the system and individual components will last for years. Joints and connections that allow for adjustment over time and consider high traffic environments inherent to the products ensures that the life and integrity of CARVART's cubicles will not degrade over time.


### **MATERIALS**


Glass and cHPL naturally prevent the collection of bacteria and grime making them ideal not only for maintenance but also for project types like gym and health care facilities. CARVART's selection of non-porous materials and their incorporation into the standard designs highlights a focus on long-term durability and adherence to facility quality and integrity.

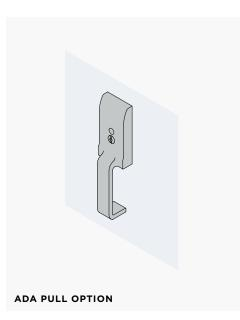
10

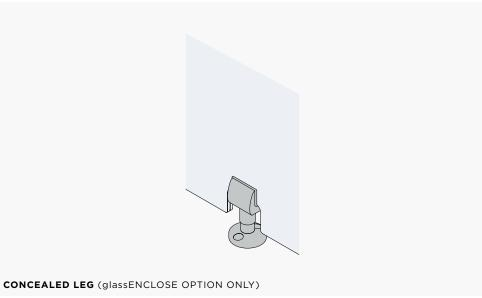
# **Options: Pulls and Legs**

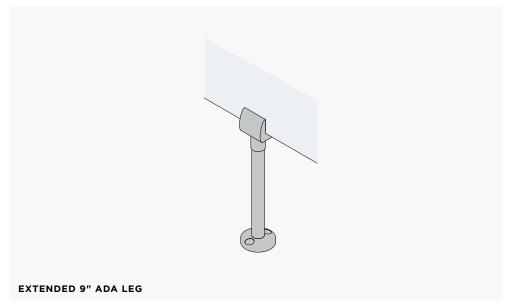






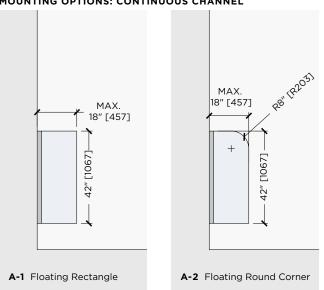


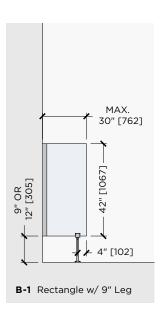


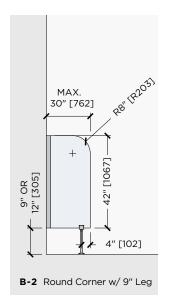


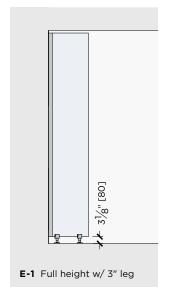
## **Options: Privacy screens**

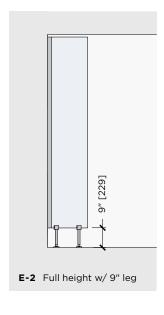
### MOUNTING OPTIONS: CONTINUOUS CHANNEL



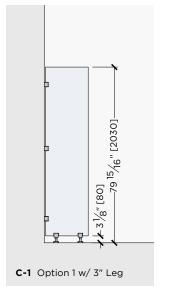


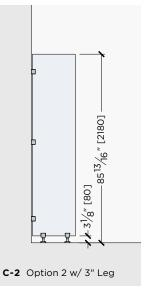


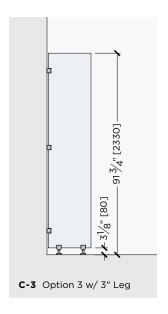


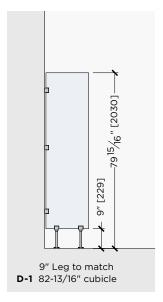


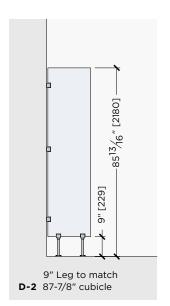
### MOUNTING OPTIONS: WALL BRACKETS

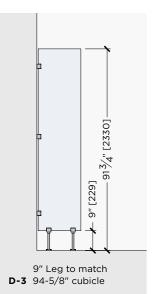




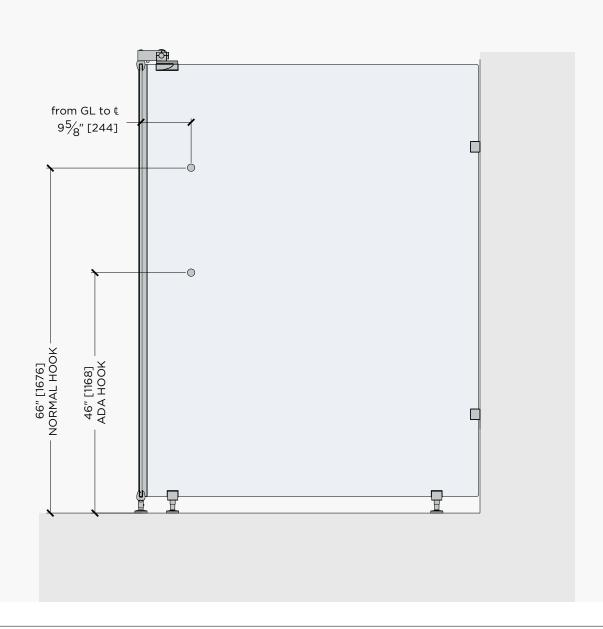









# **Options: Hook locations**



### COMMERCIAL BATH > CUBICLES > FINISHES CARVART.COM



Hardware

All pulls available in all hardware finishes, except for standard chplBOX

MFSA
Satin Anodized Aluminum
Brilliant
Titanium

All pulls available in all hardware finishes, except for standard chplBOX and chplENCLOSE standard stainless steel lock plate.


COMMERCIAL BATH > CUBICLES > SURFACES

CARVART.COM

## **Surface options**

Glass is available in both Smooth finish, when a high-gloss reflective look is desired, or an Etch finish which is nonreflective and minimizes fingerprints.

cHPL is available in a Smooth and Textured finish.







BY

