

LOCKERS





LOCKERS

CARVART's glassLOCKERS and chplLOCKERS come in a wide range of configurations to meet almost any facility's needs. The Compact High Pressure Phenolic Laminate (cHPL) body provides durability, while the 1/4" thick glass (or cHPL, optional) doors have the flexibility of opening up to 180 degrees. Anodized aluminum hinges are self-lubricating. Additionally, built-in slits ensure airflow for proper ventilation or drainage. Throughout the length of each door, profiles are equipped with rubber gaskets, acting as shock absorbers. With a large selection of colors, finishes, and configurations, CARVART's locker offering is perfect for virtually any setting.

Specifications

FACILITY DESIGN APPLICATIONS

LOCKERS > glassLOCKERS > CONCEALED HINGE (GL-LCK-CH)

Designed to conceal all hardware and provide a clean, all-glass look, CARVART's glassLOCKERS > Concealed Hinge are built with a 1/2" laminated glass/chpl door, durable chpl body, anodized aluminum profiles, and self-lubricating hinges. CARVART's glassLOCKERS ensure a balance between durability and design. Available configurations are flexible, as they include single-, double- and triple-wide groupings, in conjunction with 1, 2, 3 and 4 tier options. Linear slits can be added to the bodies of the lockers to facilitate internal ventilation. Standard lockers include an adjustable base consisting of leveler legs, as well as an optional cHPL base.

HARDWARE DIMENSIONS

VALUE-ADDED BENEFITS

• Multiple colors and finishes for doors and bodies

Cases bolt together through side panels and

- Various lock options
- Durable cHPL and glass materials
- Easy to install
- Flexible configurations
- Turnkey project services

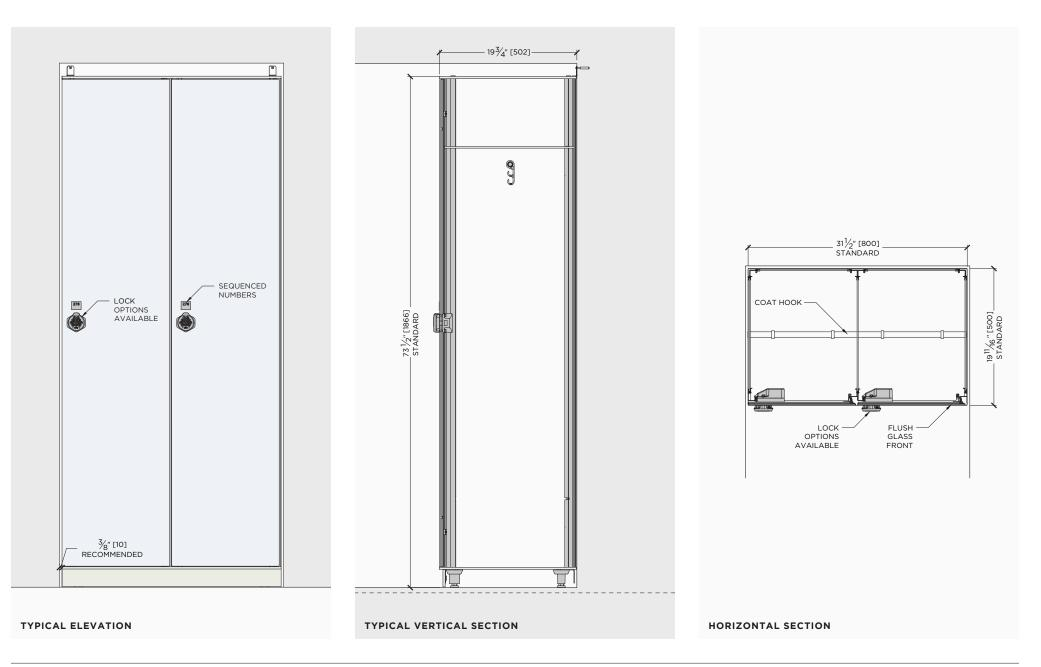
secure to wall with recommended bracket. Lockers for athletic, healthcare, corporate facilities. No hardware at front. Concealed vertical extrusions: 1-3/4" x 1-3/8" Final anchoring decision is client-directed or INSTALLATION CONFIGURATIONS based on client structural consultant. Ships flat. Assembly required by trained installers. HARDWARE MATERIALS/FINISHES -Single-, double- and triple-wide groupings. Mounting fasteners and anchors to be supplied Lockers must be secured to a hard wall. 1, 2, 3, 4 and 6 tier options. Refer to Finish Chart by others. Installation instructions, assistance and training Satin Anodized Aluminum. CARVART advisory available. available at time of order. FUNCTION Doors open to 100 degrees (includes door stop). WIDTHS (inches); ADD-ON DESIGN OPTIONS -HARDWARE WARRANTY -Up to 116 Base—Shared common Individual locks per locker compartment. Per specification and upcharges apply 2-year limited warranty. 2-Unit wide lockers 31-1/2 Lock options. **GLASS TYPES** 3-Unit wide lockers 47-1/4 Numeric face plates. For more info. contact CARVART Tempered Monolithic laminated on cHPL backer. Interior shelves 14-7/8 Ventilation holes in back and bottom panels. Sales Advisory Team at guotes@carvart.com Internal coat hooks, hat shelf, shoe shelf, or call us at 212 675 0030. **GLASS DOOR FINISHES -**HEIGHTS (inches): Tall version Short version Refer to Finish Chart Overall 73-1/4 37-3/4 CUSTOMIZATION Base 2-3/8 2-3/8 SURFACES 1-Door 70-5/8 35-3/16 2-Door 35-3/16 17-3/4 Smooth glass. 23-9/16 Etched glass. 3-Door N.A. 4-Door 17-3/4 NA GLASS THICKNESS @ door -Refer to local code and structural requirements **DEPTHS** (inches): 19-13/16 1/4" Nominal front (laminated to 1/4" cHPL backer; Overall 1/4" nominal overall). Internal shelves 18 MOUNTING FASTENERS

Special sizes or finishes available upon request.

CARVART.COM

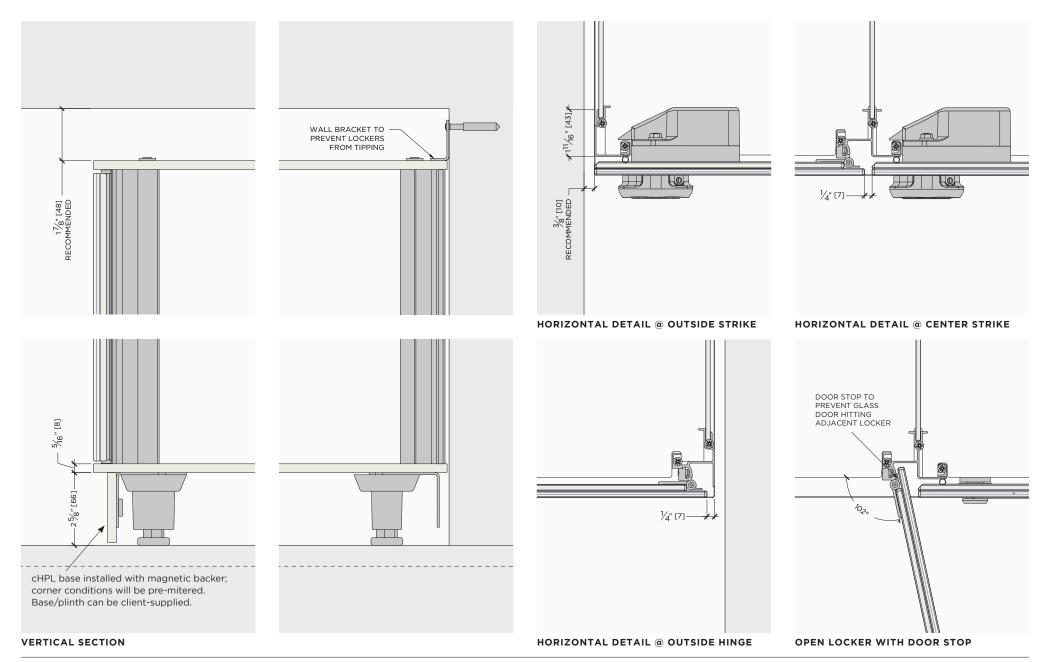
4

glassLOCKERS > Concealed Hinge

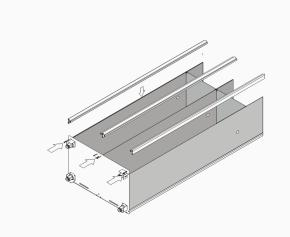


CARVART.COM

glassLOCKERS > Concealed Hinge



Ease of installation





PRE-CUT COMPONENTS

The extrusions and scratchresistant panels are pre-cut with smoothed edges and rounded angles, allowing easy install and handling.

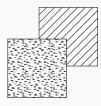
PRE-MACHINED

All locker components come with pre-machined holes for fasteners and extrusions. Doors come with fully adjustable, self-lubricating hinges that are integrated into the vertical profiles.

LIGHTWEIGHT AND ERGONOMIC

The bodies are composed of cHPL material which is durable yet light-weight, making them easy to handle.

Hygiene and Maintenance







NON-POROUS MATERIALS

CARVART's chpILOCKERS and glassLOCKERS are made of inherently hygienic materials that are non-porous and, therefore, rarely collect bacteria. This makes them ideal for healthcare and gym facilities or any other settings where this could be a concern.

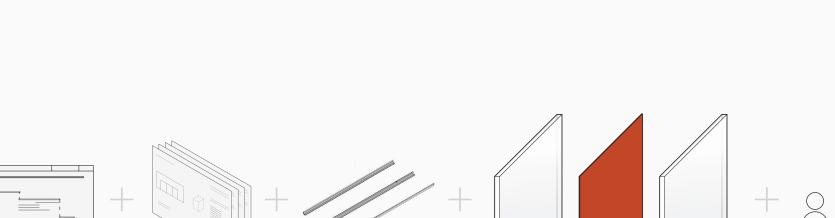
EASY VENTILATION

The option to incorporate built-in slits ensures airflow for proper ventilation or drainage.

DURABILITY

The high-quality, anodized metal components ensure durability over time with standard maintenance.

Turnkey solutions





CARVART's dedicated project management team offers full coordination services to ensure timely delivery for each project. Detailed shop drawings are available to facilitate trade and construction coordination.

HARDWARE

Provide full range of hardware options for infinite design and site conditions. Multiple design options.

GLASS DESIGN AND DEVELOPMENT

GLASS

Architects can work closely with CARVART designers to choose from a unique set of glass products to accommodate any project.

TAILORED DIMENSIONS

GLASS

INTERLAYER

Combining a wide range of hardware and glass products with custom sizing, CARVART has a solution for virtually any project's design, structural or performance needs.

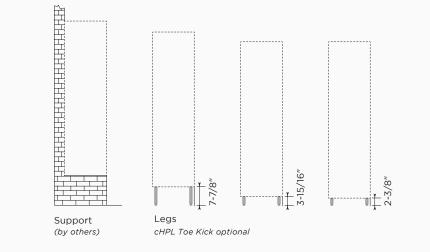
WARRANTY AND POST-DELIVERY SERVICES

Post-delivery, installation guidance, facility maintenance, training and product replacement are all available through CARVART.

Configurations

CONFIGURATION IN COLUMNS

A series of lockers can consist of an "unlimited" number of columns. The total length of a series of lockers is given by the sum of the width of each column plus 7/16" to be added at the beginning and at the end of the series.



LOCKER SUPPORTS

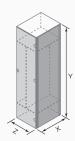
The different combinations of lockers can be supplied either with no support at all or standing on: • 2-3/8" legs (standard)

- 3-15/16" legs
- 7-7/8" legs

CARVART.COM

10

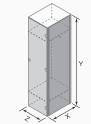
Configurations



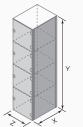
TYPE A

Single-tier locker with clean/dirty compartments. Fitted out with hanging rod and 2 clothes hooks.

	A1	A2	A3	A4
Х	19-11/16″	19-11/16″	19-11/16″	19-11/16″
Y	63″	70-7/8″	63″	70-7/8″
Ζ	11-13/16″	11-13/16"	15-3/4″	15-3/4″

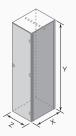


Sing	PEE le-tier lock clothes ho		out with ha	anging roo
	E1	E2	E3	E4
х	19-11/16"	19-11/16″	19-11/16″	19-11/16″
Y	63″	70-7/8″	63″	70-7/8″
	11-13/16"	11-13/16"	15-3/4"	15-3/4"



TYPE I Four-tier locker with 4 doors.

	11	12	13	14
Х	19-11/16″	19-11/16″	19-11/16″	19-11/16"
Υ	63″	70-7/8″	63″	70-7/8″
Ζ	11-13/16″	11-13/16″	15-3/4″	15-3/4″



TYPE B Single-tier locker fitted out with hanging rod and clothes hook.

	B1	B2	B3	B4
х	19-11/16″	19-11/16"	19-11/16″	19-11/16″
Y	63″	70-7/8″	63″	70-7/8″
Ζ	11-13/16"	11-13/16″	15-3/4"	15-3/4″



TYPE F Z Lockers fitted out with 2 hanging rods and 2 clothes hooks. Available with cHPL doors only.

	F1	F2	F3	F4
х	19-11/16"	19-11/16″	19-11/16″	19-11/16″
Υ	63″	70-7/8″	63″	70-7/8″
Ζ	11-13/16"	11-13/16″	15-3/4″	15-3/4″

K .	*	7
		Ĩ
	1.5	
200		
0.00	year.	
5	100	Y
0	1000	1.
and a	18	
2 3	1. 2	
s) > 4	200	
~ ~ 3		\times
~~~~~~~~~~~~~~~~~~~~~~~~~~~~~~~~~~~~~~~	$\checkmark$	

### TYPE L

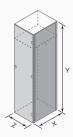
Six-tier locker with 6 doors.

		L1	L2	L3	L4
ر ا	(	19-11/16″	19-11/16″	19-11/16″	19-11/16″
}	/	63″	70-7/8″	63″	70-7/8″
Z	2	11-13/16″	11-13/16″	15-3/4″	15-3/4″



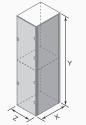
**TYPE C** Single-tier locker fitted out with shoe rack, hanging rod and clothes hook.

	C1	C2	C3	C4
Х	19-11/16″	19-11/16″	19-11/16″	19-11/16″
Y	63″	70-7/8″	63″	70-7/8″
Ζ	11-13/16″	11-13/16″	15-3/4"	15-3/4″



TYPE D Single-tier locker fitted out with shelf, hanging rod and clothes hook.

	D1	D2	D3	D4
Х	19-11/16″	19-11/16″	19-11/16″	19-11/16″
Y	63″	70-7/8″	63″	70-7/8″
Ζ	11-13/16″	11-13/16″	15-3/4″	15-3/4″



TYPE G
Double-tier locker fitted out with 2 separate doors,
2 hanging rods and 2 clothes hooks.

	G1	G2	G3	G4
х	19-11/16″	19-11/16″	19-11/16″	19-11/16"
Y	63″	70-7/8″	63″	70-7/8″
Ζ	11-13/16″	11-13/16"	15-3/4"	15-3/4"


**TYPE H** Three-tier locker with 3 doors.

	H1	H2	H3	H4
Х	19-11/16"	19-11/16″	19-11/16″	19-11/16"
Y	63″	70-7/8″	63″	70-7/8″
Ζ	11-13/16″	11-13/16″	15-3/4″	15-3/4"



LOCKERS > glassLOCKERS > CONCEALED HINGE

## **Options: Locks**



LOCKERS > glassLOCKERS > CONCEALED HINGE


# **Options: Surfaces**

Glass is available in both Smooth finish, when a high-gloss reflective look is desired, or an Etch finish which is nonreflective and minimizes fingerprints.

Textured finish.



CARVART.COM



BY

