

COMMERCIAL BATH

chplBOX

C/RV/RT

SOEMA®

Create with CARVART

Uniting your unique vision with our refined materials, minimalist systems, and design expertise to create intentional and inspirational spaces. We design and deliver custom architectural solutions.

CONTACT

10 Times Square, 28th Floor New York, NY 10018

212.675.0030

info@carvart.com carvart.com

© 2022 CARVART

CARVART | SOEMA

chplBOX

INDEX

4	 INTRODUCTION
7	 FEATURES AND BENEFITS
8	 TECHNICAL SPECIFICATIONS
14	SIZE OPTIONS
20	COMPONENTS
28	 ACCESSORIES
34	 ALTERNATE APPLICATIONS

Introduction

The **chpIBOX** has a top stabilizing bar that holds the cubicles in place. The unique cHPL (high-pressure phenolic laminate) material facilitates a greater level of privacy, as panels are more easily shaped to conceal gaps and hardware connections. The minimal legs can be installed into the thickness of the panels and come in two standard heights. Vertical aluminum profiles are not needed, creating a flush, continuous sightline. Additionally, field modifications and installation of accessories are inherently easy, as the material can be machined on site.

THIS SPACE FEATURES:


A chpIBOX

B CHPL PRIVACY SCREEN

CREATE WITH CARVART

Extend hospitality through elegant and enduring design.





COMMERCIAL BATH CARVART | SOEMA

Features + Benefits

Design + Durability

CARVART chplBOX offers sleek European-styled bathroom cubicles - a completely flush exterior with concealed mounting and fasteners. All hardware components are sleek, minimalistic, and designed to coordinate beautifully with the cHPL enclosures. Multiple configurations and a wide range of accessories make specifying efficient and easy and enable a large degree of customization while still focusing on repetitive, optimized manufacturing processes for quality and budget control. CARVART's compact high pressure laminate comes in a wide range of finishes and colors that can be customized to achieve almost any look.

Hygiene + Maintenance

Flush, cHPL surfaces enable easy cleaning and reduced collection of dirt and bacteria. High-quality, double-anodized aluminum hardware performs resplendently in wet environments, will not degrade over time, and makes systems inherently low-maintenance. The system offers optional nano-technological treatment to resist fingerprints and repel pollutants and is easily washable to support a hygienic environment.

Easy Installation

Designed with installation in mind, chplBOX components are ergonomic, lightweight, and easy to sequence and adjust. Connections and mounting details are made to accommodate field conditions and maintain a large range of flexibility and tolerance. Clear, graphic install instructions allow labor time and cost to be kept to a minimum.



chplBOX

[CB-CHPL-BOX-V]

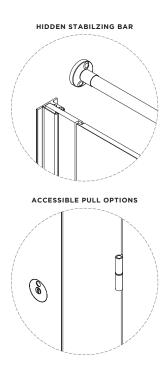


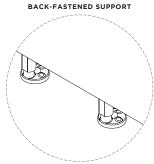
SYSTEM HIGHLIGHTS

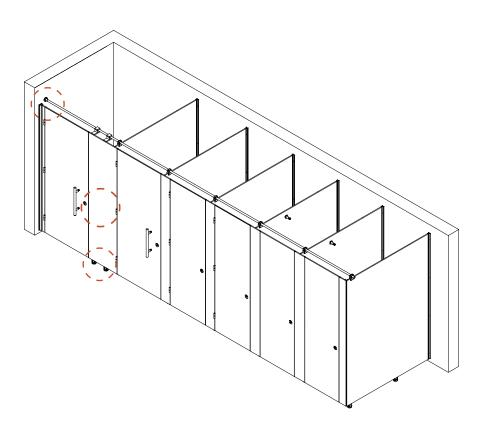


System Highlights

Partial-Height Cubicle Glass, cHPL, or Stone Options Accessories







Technical Specifications

Create with CARVART: Contact CARVART for specified details

COMPONENTS

NOTE: Letters corespond to components labeled on the 'TYPICAL COMPONENTS' diagram.

A. Door

Material: cHPL

- 9/16" Compact High Pressure Laminate
- Specify Color & Pattern
- A-1 Gravity Butt Hinge

A-2 Pull Options

- Round Pull
- · Rectangle Pull
- ADA Rectangle Pull
- Ladder Pull
- Back to Back Ladder Pull

A-3 Lever Latch

B. Fixed Pilaster Panel

Material: cHPL

- 9/16" Compact High Pressure Laminate
- Specify Color & Pattern
- B-1 Back Fastened Top Support
- B-2 Back Fastened Support Leg Clearnce Options:
 - 3" Floor Clearance
 - 9" Floor Clearance
 - 12" Floor Clearance
- B-3 Rabbeted Door Jamb with Bulb Gasket

C. Divider

Material: cHPL

- 9/16" Compact High Pressure Laminate
- Specify Color & Pattern
- C-1 Top Clamp Support
- C-2 Full Height Vertical Profile
- C-3 Clamp Support Leg Clearnce Options:
 - 3" Floor Clearance
 - 9" Floor Clearnce
 - 12" Floor Clearnce
- C-4 T-Connection (to Fixed Pilaster Panel)

D. Stabilizing Bar

Material: Double Anodized Aluminum

- Standard Finish: Satin Anodized Aluminum
- Specify Color & Pattern
- D-1 Wall Mounted Stabilizing Connection
- D-2 T-Connection (If Applicable)

HARDWARE MATERIAL

Material: Double Anodized Aluminum Standard Finish: Satin Anodized Aluminum Additional Finishes: Titanium, Any RAL Color Additional Hardware Finishes Refer to CARVART Material Guide

ACCESSORIES

- Coat Hook
- Coat Hook | Door Bumper: 3" or 6" Option
- Pre-Approved 3rd Party Accessories
- 3rd Party Accessories Approved upon Completed Testing

See Individual Specification Sheets for Further Detals

HEIGHTS & WIDTHS

Standard Height

1. Floor to Top of Bar = 87-13/16"

Reference Dimensioned Plan, Section, and Elevation Provided Contact CARVART Sales Team for Non-Standard Sizes. Widths

- 1. Fixed Divider, Max 64-7/8"
- 2. Doors, Max 42"

ACCESSIBILITY CONFIGURATIONS

Pre Sized System Clearances for Accessibility Requirements

- Ambulatory
- Full ADA

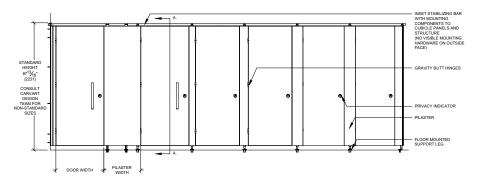
Consult local code and building requirments for final design basis.

INSTALLATION NOTES

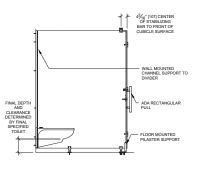
- cHPL panels come cut to size based on field dimensions and shop drawings. Client-supplied anchors and fasteners. Requires trained and competent glazing or carpenter industry professionals. Installation instructions, assistance and training available at time of order.
- Final anchoring means and methods are client directed or based on installers intent. Mounting fasteners and anchors to be supplied by others.
- · Linear foot weights available and based on final design.
- CARVART advisory available.

EXTERIOR ELEVATION

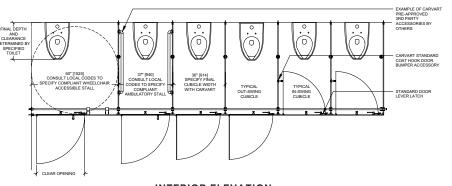
COMMERCIAL BATH

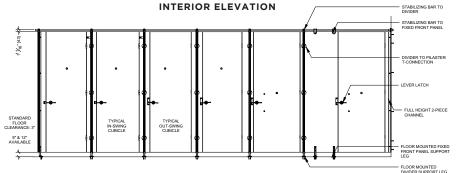


A-A VERTICAL SECTION

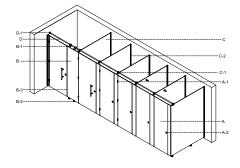


PLAN VIEW





TYPICAL COMPONENTS

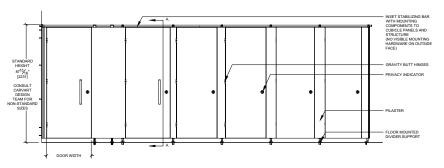




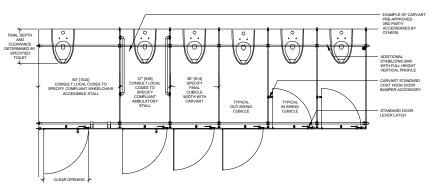
chplBOX with Extra Depth

[CB-CHPL-BOX-ED]

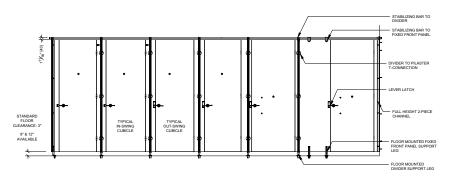
EXTERIOR ELEVATION



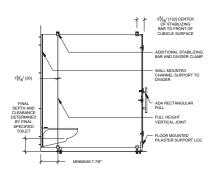
PLAN VIEW



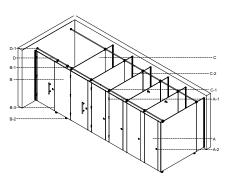
INTERIOR ELEVATION



A-A VERTICAL SECTION



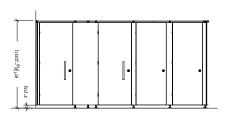
TYPICAL COMPONENTS



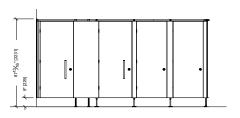
Height & Floor Clearance

One Standard Height
Step 1: Select from 3 Floor Clearances

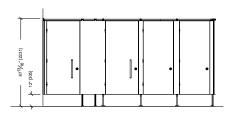
3" FLOOR CLEARANCE



9" FLOOR CLEARANCE



12" FLOOR CLEARANCE



Divider Support

MATERIAL: ALUMINUM
TREATMENT: DOUBLE ANODIZED
FOR ADDITIONAL FINISHES, PLEASE SEE YOUR LOCAL REP

Pilaster & End Divider Support

MATERIAL: ALUMINUM
TREATMENT: DOUBLE ANODIZED
FOR ADDITIONAL FINISHES, PLEASE SEE YOUR LOCAL REP

CLEARANCE	ISOMETRICS	ELEVATION	VERTICAL SECTION	CLEARANCE	ISOMETRICS	ELEVATION	VERTICAL SECTION
3" CLEARANCE LEG Mounting: Floor Mounted Floor Clearance: 3" [80mm] Adjustability: Height: +/- 3/8" [10mm]	DIVIDER DOVIDER	CLAMP SUPPORT SUPPORT SUPPORT	CLAMP SUPPORT FOR MOUNTED LES SPECIAL SPECI	3" CLEARANCE LEG Mounting: Floor Mounted Floor Clearance: 3" [80mm] Adjustability: Height: +/- 3/8" [10mm]	CARCAL INTERIOR CARCAE STEPHOR	BACK (NED) BACK (NED) SUPPORT FINED	PILASTER PILASTER PASTEND PASTEND SUPPORT FLOOR MAJONIEU SUPPORT SUPPORT
9" CLEARANCE LEG Mounting: Floor Mounted Floor Clearance: 9" [230mm] Adjustability: Height: +/- 3/8" [10mm]		DIVISIER CLAMPICAT STATE STA	COVIDEN CLAMP SUPPORT SUPPOR	9" CLEARANCE LEG Mounting: Floor Mounted Floor Clearance: 9" [230mm] Adjustability: Height: +/- 3/8" [10mm]	CUBICLE INTERIOR CUBICLE EXTERIOR	PASTNED SUPPORT FASTNED SUPPORT FROM FROM FROM FROM FROM SUPPORT VALUE FROM MANAGED LIG SUPPORT	PLASTER BACK PROBED SUPPORT 1* [25] 1* [25] 1* [25] 1* [25]
12" CLEARANCE LEG Mounting: Floor Mounted Floor Clearance: 12" [305mm] Adjustability: Height: +/- 3/8" [10mm]		COURT CLAR CLAR CLAR CLAR CLAR CLAR CLAR CLAR	CAMP SUPPORT 19/4 (40)	12" CLEARANCE LEG Mounting: Floor Mounted Floor Clearance: 12" [305mm] Adjustability: • Height: +/- 3/8" [10mm]	CUBICLE INTERIOR CUBICLE EXTERIOR	SACTORED SUPPORT	PLASTER BACK FASTINED SUPPORT FLOOR MOUNTED EUPPORT L-2/ ₆ [61]

Pivot Door

Hydraulic Closing at 90 Degrees

Stabilizing Bar

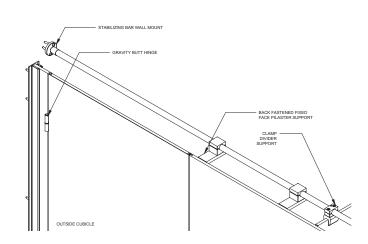
Components are easily connected and installed to one universal, minimalist, and structural stabilizing bar.

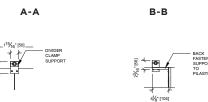
EXTERIOR ELEVATION

VERTICAL SECTIONS



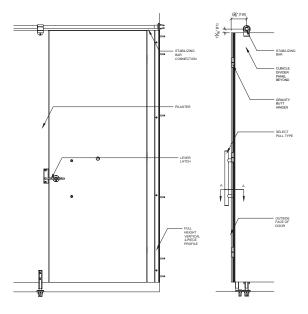
EXTERIOR ISOMETRIC



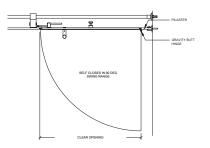


INTERIOR ELEVATION

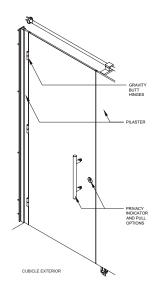
VERTICAL SECTION



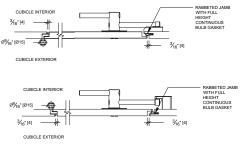
PLAN VIEWS



TYPICAL ISOMETRIC



JAMB PROFILES



26

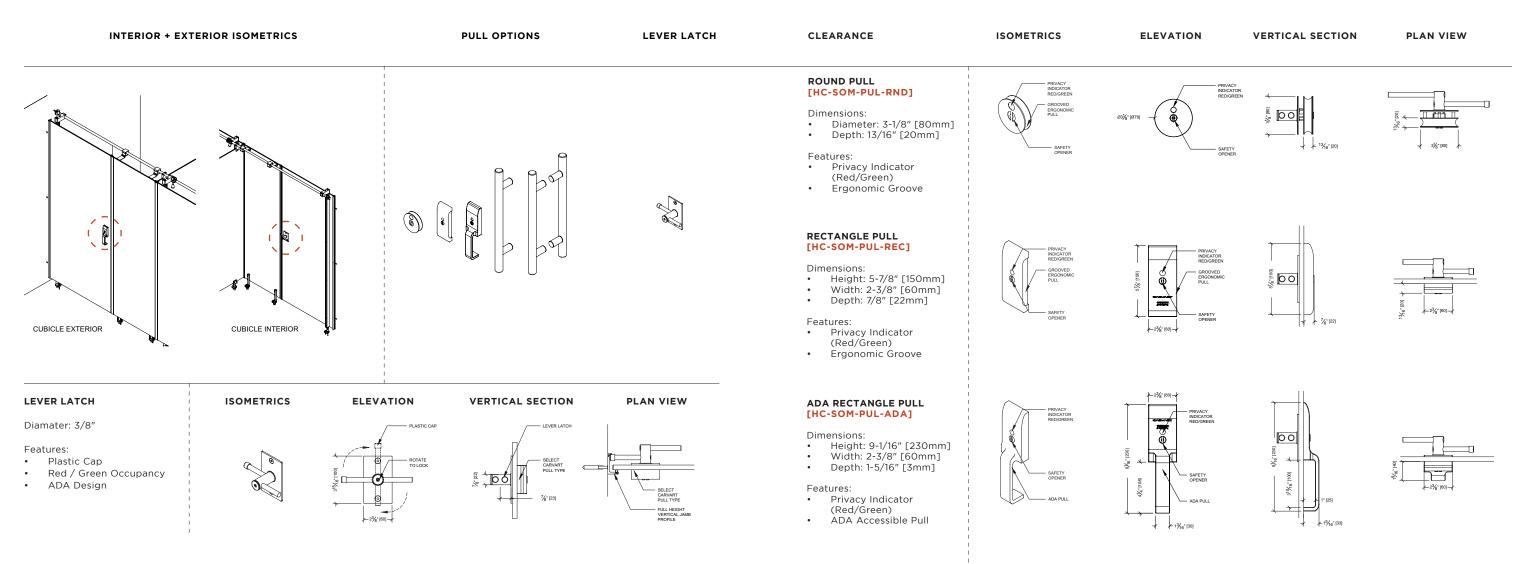
Specify Door Hardware

MATERIAL: ALUMINUM
TREATMENT: DOUBLE ANODIZED

Combine Pull, Latches, and Privacy Indicators

Privacy Indicator Pulls

MATERIAL: ALUMINUM
TREATMENT: DOUBLE ANODIZED
FOR ADDITIONAL FINISHES, PLEASE SEE YOUR LOCAL REP

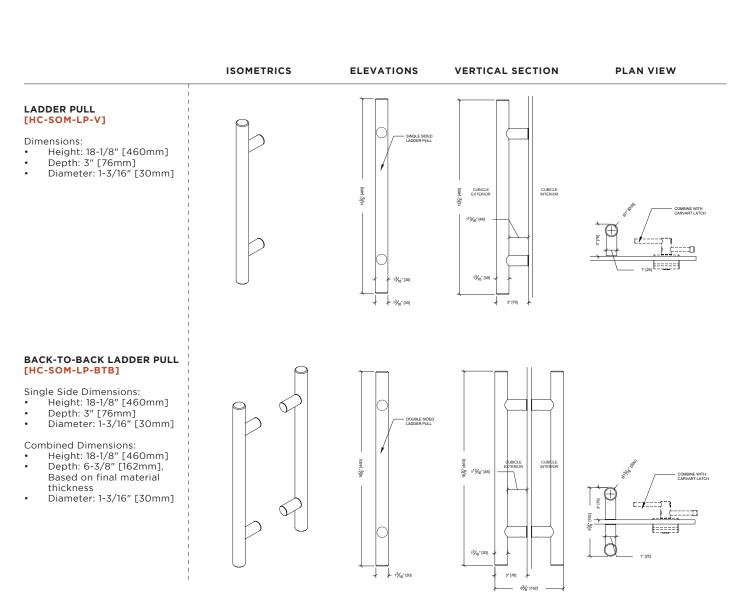



Ladder Pulls

MATERIAL: ALUMINUM

TREATMENT: DOUBLE ANODIZED

FOR ADDITIONAL FINISHES, PLEASE SEE YOUR LOCAL REP





Accessories

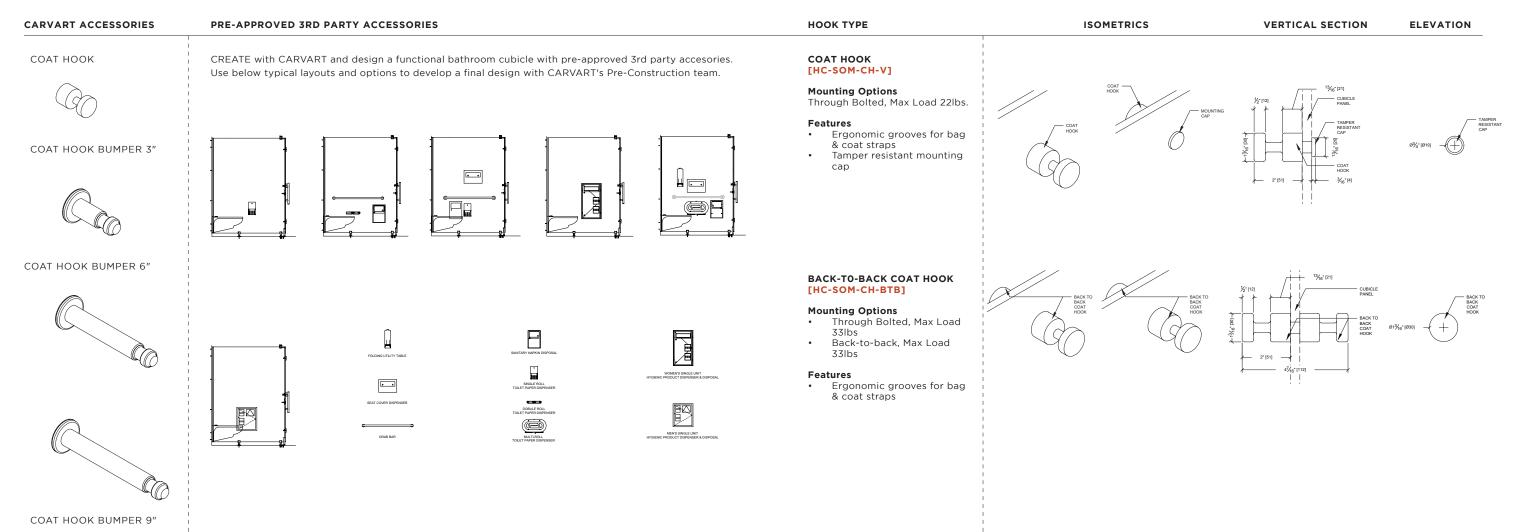


Accessories

CARVART ACCESSORIES
PRE-APPROVED 3RD PARTY ACCESSORIES
ADDITIONAL 3RD PARTY ACCESSORIES PENDING TESTING AND APPROVAL

Coat Hook

MATERIAL: ALUMINUM
TREATMENT: DOUBLE ANODIZED
FOR ADDITIONAL FINISHES, PLEASE SEE YOUR LOCAL REP



Tamper Resistant Hardware

MATERIAL: ALUMINUM TREATMENT: DOUBLE ANODIZED

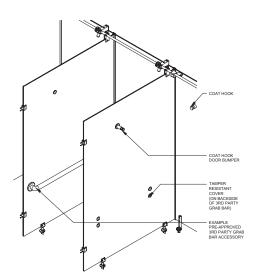
Coordinates with pre-approved accessories and unlocks with a special key

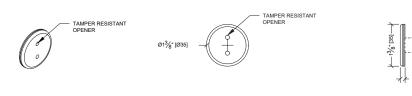
EXAMPLE ACCESSORY INSTALLATION

ISOMETRIC

ELEVATION

VERTICAL SECTION



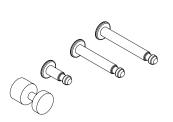



PLAN VIEW AT EXAMPLE ACCESSORY



CARVART ACCESSORIES

PRE-APPROVED 3RD PARTY ACCESSORIES*









[HC-SOM-CHB-8] **Mounting Options** Through Bolted, Max Load: 80lbs. · Back-to-Back, Max Load: 80lbs.

Features

- Rubber Bumper
- Tamper-Proof Cap

Coat Hook | Door Bumper

MATERIAL: ALUMINUM TREATMENT: DOUBLE ANODIZED FOR ADDITIONAL FINISHES, PLEASE SEE YOUR LOCAL REP

BUMPER TYPE

3" COAT HOOK BUMPER [HC-SOM-CHB-3]

Mounting Options

- Back Fastened, Max Load: 60lbs.
- Through Bolted, Max Load: 80lbs.
- Back-to-Back, Max Load: 80lbs.

Features

- Rubber Bumper
- Tamper-Proof Cap

6" COAT HOOK BUMPER [HC-SOM-CHB-6]

Mounting Options

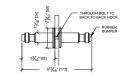
- Through Bolted, Max Load: 80lbs.
- Back-to-Back, Max Load: 80lbs.

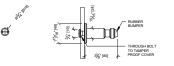
- Rubber Bumper
- Tamper-Proof Cap



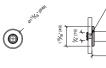


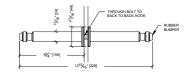






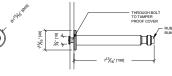


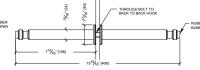














Alternate Applications

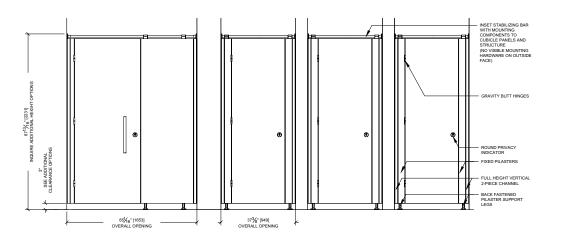
FINAL CLEAR OPENING BASED ON FINAL PULL TYPE AND DOOR WIDTH

Fronts Only

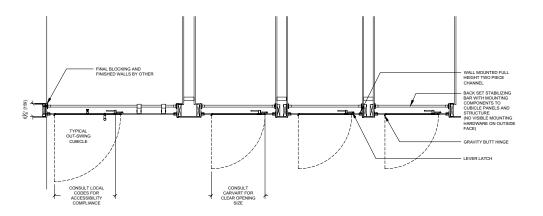
Typical Layout

Fronts Only components used as high functioning shower doors

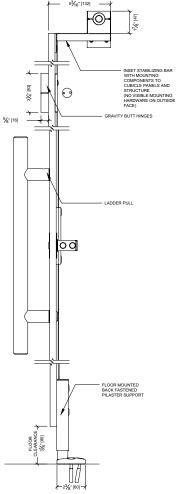
EXTERIOR ELEVATION



PLAN VIEW



VERTICAL SECTION



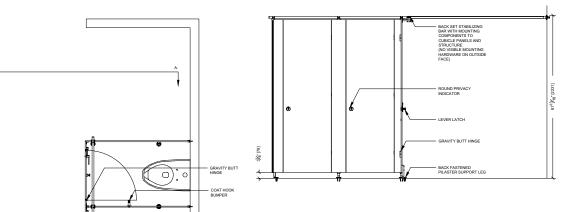
Wheelchair Accessibility

Typical Layout

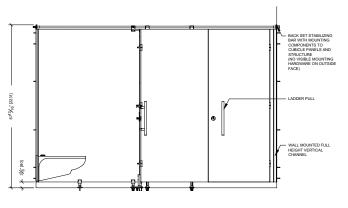
AMBULATORY
FULL ADA
CONSULT LOCAL CODES AND BUILDING REQUIREMENTS FOR FINAL DESIGN BASIS

<u>o</u>).





B-B ELEVATION



Create with CARVART

Uniting your unique vision with our refined materials, minimalist systems, and design expertise to create intentional and inspirational spaces. We design and deliver custom architectural solutions.



10 Times Square, 28th Floor New York, NY 10018

212.675.0030

info@carvart.com carvart.com

